



DISIA DIPARTIMENTO DI STATISTICA, INFORMATICA, APPLICAZIONI "GIUSEPPE PARENTI"

# Intergenerational Transmission of Home-Leaving Patterns

Elia Moracci, Raffaele Guetto, Daniele Vignoli

# DISIA WORKING PAPER 2023/10

© Copyright is held by the author(s).

# Intergenerational Transmission of Home-Leaving Patterns\*

Elia Moracci<sup>†</sup>

Raffaele Guetto<sup>‡</sup>

Daniele Vignoli §

October 30, 2023

#### Abstract

Exploiting intergenerationally linked data from the Survey of Health, Ageing and Retirement in Europe, we examine the association between the home-leaving ages of parents and those of their daughters and sons. We propose a framework in which intergenerational associations between nest-leaving patterns of successive generations might stem from three channels of transmission, and we rely on detailed information on three generations of individuals to establish the strength of each channel. We find that a 1-year increase in the age at which a parent left home is associated with children leaving the nest approximately 1 month later. We argue that the bulk of this association is due to direct cultural transmission of home-leaving ages stemming from the inheritance of preferences on the optimal timing of life-course events.

*Keywords:* leaving the parental home, intergenerational persistence.

JEL classification numbers: D10, J11, J12, J13

<sup>\*</sup>We thank the participants to a Seminar of the Population and Society Unit of the University of Florence and to the Florence Population Studies (FloPS) conference at the European University Institute for helpful feedback and comments.

<sup>&</sup>lt;sup>†</sup>European University Institute and Luiss Guido Carli - elia.moracci@eui.eu

<sup>&</sup>lt;sup>‡</sup>University of Florence - raffaele.guetto@unifi.it

<sup>&</sup>lt;sup>§</sup>University of Florence - daniele.vignoli@unifi.it

# 1 Introduction

The timing of home-leaving has been found to be an important determinant of many life-course outcomes, being associated with partnership formation and fertility patterns (Aparicio-Fenoll and Oppedisano (2015)), internal migration rates (Becker et al. (2010)), income growth (Billari and Tabellini (2011), Kaplan (2012)), inter-generational exchange (Rosenzweig and Wolpin (1993), Leopold (2012)), and the well-being of parents and children (Mazzuco (2006), Mitchell and Lovegreen (2009), Mencarini et al. (2017)).

While many economic and demographic determinants of home-leaving have been extensively studied, less attention has been devoted to the role of cultural factors in shaping the transition to independent living. In this paper, we contribute to this literature by studying how the timing of home-leaving by parents affects that of children, by combining data on the life-course decisions of successive generations of European families. We theoretically discuss how a positive inter-generational correlation in home-leaving ages can result from multiple channels, and we exploit a rich set of information to disentangle the role played by the inheritance of status from the transmission of values and preferences concerning the appropriate timing of the exit from the parental home. Our results suggest that most of the intergenerational correlations reflect the cultural transmission channel.

We exploit data from the Survey of Health, Ageing and Retirement in Europe (SHARE) featuring detailed information on the life-course trajectories of 260,000 individuals born between 1907 and 2001. We are able to link parents and their adult children from around 40,000 households across 20 European countries, and to observe the home-leaving patterns of both generations, in addition to detailed life histories for the parents. We estimate survival models that naturally account for both right and left-censored observations, finding that a 1-year increase in the home-leaving age of a parent delays the nest-leaving decisions of her children by approximately one month. From a gender perspective, we find that the effect is slightly larger for sons. Geographically, we illustrate larger effects for Southern, Central, and Eastern European countries, with respect to Northern and Western ones. Leveraging detailed information on the socio-economic background of parents, as well as their educational and occupational trajectories and life-course events, we are able to shed light on the relative strength of competing transmission mechanisms. By netting out confounding due to persistence in socio-economic background and education, as well as the direct influence of parental nest-leaving on future incomes, we show that the effect is mainly driven by direct cultural transmission.

We support this claim by performing a heterogeneity analysis that produces two key results. First, the effect of maternal home-leaving ages is twice as large as that of paternal ones, consistently with cultural transmission being driven by the parent children spent the most time with (childcare was mainly a maternal responsibility in the generations we study, as many women were not part of the labor force). Second, the effect is almost four times larger for children whose parents left home for reasons related to family formation (the birth of a child or the start of a marriage or cohabitation spell), consistently with the cultural transmission of preferences for home-leaving being stronger when associated with a major life-course event within the family sphere. We also run a set of robustness checks that establish that our results hold even under different specifications for the empirical model, as well as for relevant subsamples of our data. Overall, our results provide strong evidence for the existence of a strong, direct cultural transmission of preferences regarding the appropriate timing of exit from the parental home.

# 2 Related literature

In recent years, the transition to independent living has been postponed across many countries, (Mazurik, Knudson, and Tanaka (2020), Esteve and Reher (2021)): this led to the birth of a vast empirical literature studying the drivers of (as well as the obstacles to) youth emancipation. A strand of this literature has focused on constraints hampering home-leaving, including job insecurity (García-Ferreira and Villanueva (2007), Fernandes et al. (2008), Becker et al. (2010), Kaplan (2012)), low incomes (Aassve, Billari, and Ongaro (2001)) and high house prices (Modena and Rondinelli (2012), Cooper and Liu (2019)). Other studies investigated how home-leaving patterns were influenced by demographic trends, including the changes in the structure of the family of origin, such as the fall in family size (De Falco, Moracci, and Venturin (2023)) and the diffusion of non-intact families (Mitchell, Wister, and Burch (1989)). A smaller literature has instead explored the role played by cultural changes in delaying the home-leaving decisions of young adults. Giuliano (2007) exploited second-generation European immigrants in the US as a way to elicit the role of different cultures keeping local economic conditions fixed, finding that cultural background proxied by family origin had sizeable effects on the timing of home-leaving, and claiming that the sexual revolution of the 1970s increased the North-South gap in inter-generational coresidence by liberalizing attitudes of Southern European parents. The importance of culture in shaping home-leaving decisions has been confirmed by many other studies. Zorlu and Mulder (2011), studying differences in leaving-home patterns between migrant and native youths in the Netherlands, confirm that different cultural backgrounds are source of heterogeneity in behavior. Similar findings are obtain by Lei and South (2016), who claim that a large portion of racial and ethnic gaps in home-leaving patterns in the US are explained by cultural differences.

This study analyzes the role played by a specific component of cultural background: the timing of nest-leaving decisions by parents. Several existing studies suggest that previous generations' decisions on their own exit from the parental home might shape the transition to adulthood of successive generations. For instance, Aassve, Arpino, and Billari (2013) document sizeable variation across European countries in perceived age norms regarding the appropriate timing of exit from the parental home and find a positive association with actual choices. Tosi (2017) shows that parental beliefs on appropriate home-leaving ages are associated with the exit decisions of Italian youths. If parents adhere to norms regarding the appropriate age to achieve independence and transmit them to their children, one should expect to observe inter-generational persistence in home-leaving patterns across successive generations. Positive inter-generational correlations have already been found in the timing of many life-course events, including divorce, fertility, and cohabitation (Wolfinger (2000), Murphy and Knudsen (2002), Smock, Manning, and Dorius (2013)). This paper investigates whether a similar degree of persistence can be found in the timing of home-leaving.

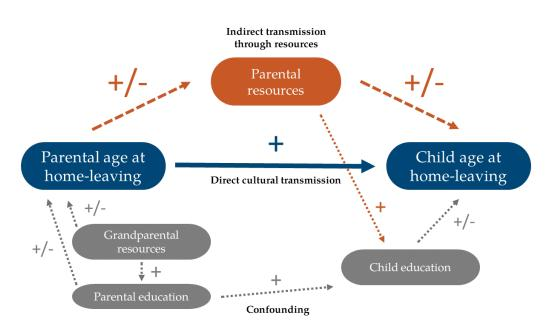
# **3** Theoretical framework

The main goal of this paper is to estimate inter-generational correlations in home-leaving ages by linking parents' and children's life course trajectories. As pointed out by Keijer, Liefbroer, and Nagel (2018), inter-generational correlations might stem both from the transmission of values and that of opportunities. Building on this intuition, we present a theoretical framework in which three channels contribute to the degree of persistence in home-leaving behavior across generations. In Figure 1 we summarize our theoretical framework through a simple path diagram. To start with, children are likely to inherit the socio-economic status of their parents. As long as resources and education are both vertically transmitted and drivers of home-leaving choices, we should expect inter-generational persistence in the latter. We label this first channel as confounding due to the intergenerational transmission of socio-economic status. We use the term *confounding* as the existence of this channel produces a positive correlation between the home-leaving ages of successive generations even in the absence of any causal link between them. Second, it could be that the timing of nest-leaving affects the occupational trajectories of parents, thereby impacting their resources and therefore the home-leaving behavior of their children. We label this second channel as indirect transmission through resources. As we discuss below, it is theoretically ambiguous whether this channel amplifies or reduces the overall degree of persistence in home-leaving, and the sign of its contribution depends both on the impact of parental resources on home-leaving ages and on the relationship between nest-leaving and future incomes. Finally, if parents' perceptions regarding the appropriate age to leave home are i) either a cause or a consequence of the timing of their own exit, and ii) a driver of their children's home-leaving patterns, the expected degree of persistence should increase. We label this third and final channel that drives persistence as direct cultural transmission. In the remainder of this Section, we discuss these three channels more at length and make hypotheses on their contribution to the association between parental and children's home-leaving ages. In Appendix A, we present a more rigorous framework that enables us to analytically decompose the raw correlation between the home-leaving ages of successive generations into specific channels that can be classified in the three classes mentioned above. We also use this framework to justify in detail our expectations regarding the signs of channels (ii) and (iii).

#### 3.1 Confounding: the transmission of socio-economic status and education

We start our discussion from the potential role played by the intergenerational transmission of socio-economic status (namely, resources and education) for the emergence of an association between home-leaving ages of parents and children.

First, parental resources could be a major determinant of the decision to leave home, even though it is theoretically ambiguous whether having wealthier parents should accelerate or postpone home-leaving. As hypothesized in Avery, Goldscheider, and Speare (1992), wealthier parents might be able to provide location-specific luxuries that increase the value of intergenerational co-residence and thereby postpone home-leaving. Exploiting measures of the standard of living during childhood (at age 10) drawn from the Survey of Health, Ageing and



#### FIGURE 1: Theoretical framework.

Retirement in Europe, Angelini, Bertoni, and Weber (2022) show that individuals that grow up in a "golden nest" (a family with high socioeconomic status) leave home later, consistently with the above hypothesis. Similar results are obtained by Manacorda and Moretti (2006), who show that an exogenous increase in parental income driven by a pension reform in Italy induced children to leave the parental home later. On the other hand, Avery, Goldscheider, and Speare (1992) also notice that, as parental income increases, economies of scale that can be achieved through co-residence become less relevant, and staying home becomes a less appealing option; moreover, wealthy parents have the resources to help their children to become independent. In principle, depending on whether parents value co-residence with children more than privacy or vice-versa, the effect of parental income could have opposite signs. Other findings in the literature support this hypothesis. Relying on ECHP data on 11 European countries for the 1994-1998 period, le Blanc and Wolff (2006) find a negligible effect of parental income on moving-out decisions. Angelini and Laferrère (2013) observe sizeable differences in the association between parental income and home-leaving ages using data on 13 European countries from the Survey of Health, Ageing and Retirement in Europe.

It is also known that both enrollment and educational attainment influence youth independence and nest-leaving patterns. Again, however, different studies find different results on the sign of the effect. Using data from the European Community Household Panel, Chiuri and Del Boca (2010) find that having a tertiary education degree is associated with higher likelihood of cohabiting with parents. Drawing on retrospective data from Harmonized Histories covering 17 European countries, Schwanitz, Mulder, and Toulemon (2017) show that enrollment in education is associated with a higher risk of leaving the parental home to live without a partner and that after completing education, adults with higher educational attainment are more likely to move out than less educated ones. Angelini, Bertoni, and Weber (2022) show that individuals who acquire more education leave the nest at later ages.

Finally, there is a large literature in economics showing that both resources<sup>1</sup> (see Olivetti and Paserman (2015) and Braun and Stuhler (2018), among others) and educational attainment (Güell, Mora, and Telmer (2015), Colagrossi, d'Hombres, and Schnepf (2020), Adermon, Lindahl, and Palme (2021), Collado, Ortuño-Ortín, and Stuhler (2022)) exhibit a strong degree of persistence through generations.

Notice that these mechanisms, taken together, would possibly induce a positive intergenerational correlation in the timing of exit that, however, does not reflect any causal relationship between parental and children's home-leaving ages, but is merely due to confounding. In this paper, we rely on detailed information on the socio-economic status of grandparents, on the occupation of parents, and on the educational careers of parents and children in order to explicitly account for these transmission mechanisms in our empirical specification. In particular, we exploit data on the living conditions of parents during childhood in order to control for the socioeconomic status of their families of origin. We also include the highest educational attainment of parents and the entire educational trajectories of children. Omitting these factors would lead to picking up spurious associations between home-leaving ages driven by these channels, which have been already widely investigated by the literature.

## 3.2 Indirect transmission through resources

Part of the correlation between home-leaving ages can be attributable to a combination of two channels: i) home-leaving ages have a direct impact on the occupational achievement and life-time resources of parents; ii) as already mentioned, parental resources might shape their children's home-leaving patterns.

There are only a few papers that try to study the consequences of early/delayed home-leaving

<sup>&</sup>lt;sup>1</sup>Resources are usually proxied by earnings or occupational status in the empirical studies on intergenerational mobility.

on later incomes, and the evidence they put forward is not conclusive. Billari and Tabellini (2011) find that Italian youths who leave the parental home later have lower-paying jobs, although it is hard to rule out that their results are due to selection (see Pistaferri (2010)). Focusing on the US, Kaplan (2012) finds that young adults who have the chance to co-reside with their parents can afford to accept riskier jobs characterized by steeper wage growth profiles, as they can rely on parental support, ultimately accessing better occupations in terms of life-cycle earnings. These findings suggest that the decision to move out from the parental household might influence labor market trajectories, with a long-term effect (of ambiguous sign) on occupational achievement and therefore on parental income.

Therefore, it is in principle possible that the timing of home-leaving by parents affects children's home-leaving patterns through the mediating effect of parental resources, provided that exit patterns impact occupational trajectories, and that parental income is a determinant of home-leaving. As the signs of both these effects are ambiguous, we do not have clear expectations on how omitting parental resources from our specification may affect our estimates. We rely on information on the occupational trajectories of the parental generation in order to include parental resources (which might be affected by parental home-leaving ages) in our empirical models and to measure how much (and in which direction) this channel contributes to the overall intergenerational association.

## 3.3 Direct cultural transmission

The residual channel is direct cultural transmission. As mentioned in the Introduction, there is plenty of evidence showing that cultural background (Giuliano (2007), Zorlu and Mulder (2011)) is associated with life-course decisions including leaving the parental home. One channel through which cultural background influences these decisions is the presence of culture-specific norms about the appropriate timing and ordering of life-course events (Aassve, Arpino, and Billari (2013), Tosi (2017)). As these norms are inherited through socialization, the role of families and especially parents in transmitting them is extremely relevant. Keijer, Liefbroer, and Nagel (2018) distinguish two mechanisms through which socialization operates. On one hand, previous generations transmit values to successive ones: henceforth, children develop attitudes that are aligned with those of parents. On the other, parents can become *models* for children: successive generations imitate the behavior of previous ones, irrespective of their set

of values. Keijer, Liefbroer, and Nagel (2018) find that both these channels play a role in generating persistence in life-course decisions. As our data doesn't enable us to disentangle these two channels, we have to interpret our estimated direct cultural effect as the sum of these two components.

We will interpret the residual association between parental and children's home leaving ages after controlling for the two above-mentioned channels as a measure of whether direct cultural transmission exists and to what extent it contributes to the observed unconditional correlation between parental and children home-leaving ages.

# 4 Empirical analysis

### 4.1 Data

We exploit data from the Survey of Health, Ageing and Retirement in Europe (SHARE), a large, cross-national panel survey that started in 2004, covering 27 European countries and Israel. The survey has a total of nine waves: in this study, we exploit data from waves 1-7. It is focused on the elderly population (all respondents are aged 55 or more at their first interview). In regular panel waves, respondents provide information on their current labor market status, health conditions, asset holdings and many more. Moreover, they are asked to provide several details about their children, including their sex, year of birth and, most importantly, whether each child is still co-residing with them. In case a child has left home at the moment of the interview, they report the home-leaving year. Moreover, in waves 3 and 7 respondents provide extensive retrospective information about their own life-courses, by answering a life-history questionnaire named (SHARELIFE). This additional data enables us to observe the educational and labor market trajectories of SHARE respondents, as well as to obtain information on their socio-economic background through a series of questions on their economic conditions during childhood. Crucially, respondents are also asked about their entire accommodation history and in particular about the year in which they left the parental household in order to start living on their own. This allows us to observe, for each child-parent dyad, the home-leaving ages of both individuals. Leveraging on this unique piece of information, we can study the vertical transmission of home-leaving patterns. Notice that in what follows we sometimes denote SHARE respondents as "parents" or "generation 1" (G1) and their children as "adult children" or "generation 2" (G2).

#### 4.2 Sample restrictions

We only focus on natural adult children, thereby excluding adopted or foster children of SHARE respondents. We drop children that are less than 16 at the moment of the interview, and those adult children that report to have left home before 17 or after 39. We implement the latter restriction as we want to focus on the transition to independent living of young adults, and we deem it unnecessary to study the behavior of those that leave the parental home in their forties. For a similar reason, we also exclude people whose parents report home-leaving ages smaller than 10 and larger than 40. We exclude families with more than 13 children. Despite SHARE also features data from Israel, we exclude it from our analysis to focus on European countries.

### 4.3 Descriptive statistics

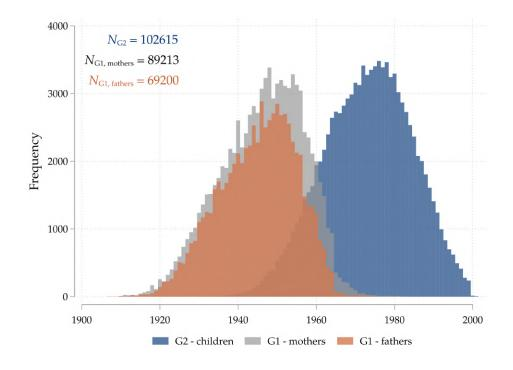
In Table 1 we display summary statistics on our sample of adult children and on their fathers and mothers. Clearly, not all children mentioned by respondents have both parents participating in the survey. One obvious reason is that, as SHARE is a survey of the elderly, the partners of respondents might have already died when the interview takes place. In our final sample of around 102,000 adult children, we have information on both parents for around 53% of individuals, while we only have information on mothers (fathers) for 33% (13%) of them. The average G2 adult children in our sample is born around 1973, but we have huge variation as the youngest individual is born in 2001 and the oldest is born in 1920. Adult children are on average 40 when their old parents are interviewed. The median number of siblings is two. The average home-leaving age is pretty low, and actually lower than that of G1 individuals. The reason is that only 87% of adult children have already left the nest when their parents are interviewed. The presence of right censoring tilts the mean to the left of the home-leaving age distribution. Most adult children have medium to high educational achievement (measured by ISCED-97 levels). From a geographical perspective, the sample is quite evenly spread across Europe<sup>2</sup>. The average old parent (G1) in our sample is born around 1945-46 and aged around

<sup>&</sup>lt;sup>2</sup>Northern countries include Sweden, Denmark and Estonia. Southern countries include Italy, Spain, Greece, and Portugal. Central/ Eastern countries include Czech Republic, Croatia, Hungary, Poland and Slovenia. Finally, Western countries include Austria, Belgium, Switzerland, Germany, France, Ireland, Luxembourg, and the Nether-

|                                    | Mean    | Median | Std. Dev. | Min. | Max. | Ν      |
|------------------------------------|---------|--------|-----------|------|------|--------|
| G2 - adult children                |         |        |           |      |      |        |
| Demographics                       |         |        |           |      |      |        |
| Female                             | 0.50    | 0      | 0.50      | 0    | 1    | 102299 |
| Age at interview                   | 40.35   | 40     | 11.12     | 16   | 87   | 102299 |
| Year of birth                      | 1973.29 | 1974   | 11.18     | 1922 | 2001 | 102299 |
| Birth order                        | 2.35    | 2      | 1.63      | 1    | 13   | 102299 |
| Number of siblings                 | 2.69    | 2      | 2.21      | 0    | 12   | 102299 |
| Home-leaving age                   | 23.23   | 22     | 4.62      | 16   | 39   | 74892  |
| Left home                          | 0.87    | 1      | 0.33      | 0    | 1    | 96129  |
| Highest educational achievement    |         |        |           |      |      |        |
| Low                                | 0.18    | 0      | 0.38      | 0    | 1    | 91618  |
| Medium                             | 0.47    | 0      | 0.50      | 0    | 1    | 91618  |
| High                               | 0.35    | 0      | 0.48      | 0    | 1    | 91618  |
| Country group                      |         |        |           |      |      |        |
| Central/Eastern Europe             | 0.19    | 0      | 0.39      | 0    | 1    | 102299 |
| Northern Europe                    | 0.20    | 0      | 0.40      | 0    | 1    | 102299 |
| Southern Europe                    | 0.22    | 0      | 0.41      | 0    | 1    | 102299 |
| Western Europe                     | 0.39    | 0      | 0.49      | 0    | 1    | 102299 |
| G1 - fathers                       |         |        |           |      |      |        |
| Demographics                       |         |        |           |      |      |        |
| Year of birth, father              | 1945.04 | 1946   | 9.78      | 1907 | 1974 | 68757  |
| Age at interview, father           | 67.71   | 67     | 9.27      | 39   | 101  | 68757  |
| Age married, father                | 25.96   | 25     | 5.01      | 14   | 76   | 66586  |
| Age became parent, father          | 27.19   | 27     | 4.69      | 14   | 72   | 65330  |
| Home-leaving age, father           | 23.87   | 24     | 4.41      | 14   | 40   | 67700  |
| Reason left home: family formation | 0.74    | 1      | 0.44      | 0    | 1    | 67700  |
| Reason left home: other            | 0.26    | 0      | 0.44      | 0    | 1    | 67700  |
| Highest educational achievement    |         |        |           |      |      |        |
| Low                                | 0.38    | 0      | 0.49      | 0    | 1    | 67222  |
| Medium                             | 0.38    | 0      | 0.48      | 0    | 1    | 67222  |
| High                               | 0.24    | 0      | 0.43      | 0    | 1    | 67222  |
| G1 - mothers                       |         |        |           |      |      |        |
| Demographics                       |         |        |           |      |      |        |
| Year of birth, mother              | 1946.18 | 1947   | 10.57     | 1908 | 1981 | 88807  |
| Age at interview, mother           | 66.68   | 66     | 10.12     | 35   | 102  | 88807  |
| Age married, mother                | 22.95   | 22     | 4.59      | 14   | 76   | 86205  |
| Age became parent, mother          | 24.04   | 22     | 4.28      | 14   | 76   | 85569  |
| Home-leaving age, mother           | 21.65   | 23     | 3.77      | 14   | 40   | 87876  |
| Reason left home: family formation | 0.79    | 1      | 0.41      | 0    | 1    | 87876  |
| Reason left home: other            | 0.21    | 0      | 0.41      | 0    | 1    | 87876  |
| Highest educational achievement    |         |        |           |      |      |        |
| Low                                | 0.47    | 0      | 0.50      | 0    | 1    | 87116  |
| Medium                             | 0.34    | 0      | 0.47      | 0    | 1    | 87116  |
| High                               | 0.19    | 0      | 0.39      | 0    | 1    | 87116  |
|                                    | 0.17    | 0      | 0.07      | 0    | -    | 0,110  |

## TABLE 1: Summary statistics.

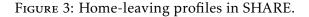
*Note:* home-leaving age of the children sample is higher due to right censored observations being more prevalent in this group, as ages at interview are lower. Highest educational achievement is classified according to ISCED-97 levels (0-1-2 = low, 3-4 = medium, 5-6 = high). The reason to leave home for G1 is assumed to be family formation when in a one-year span around the leaving-home age the individual started cohabiting, married or became a parent.

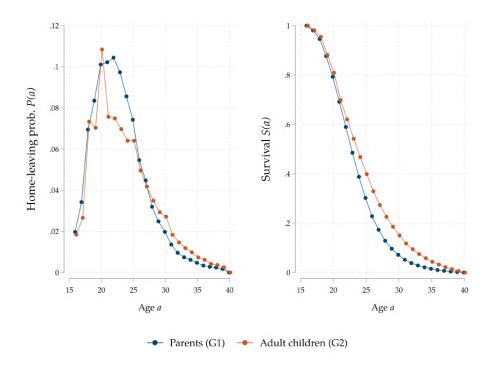


#### FIGURE 2: Cohorts covered by SHARE.

66 when interviewed. While we have perfect balance in terms of sex for the children sample, this doesn't hold for the sample of SHARE respondents, where females are over-represented. Average home-leaving ages are smaller for mothers than for fathers, and so are marriage ages and ages at first childbirth, due to the standard gendered age gap in couples.

As already mentioned, we have remarkable cohort coverage as we are able to observe parentchild dyads spanning around a century: the oldest G1 individual is born in 1908, while the youngest G2 is born in 2001. Figure 2 describes the cohort composition of our sample, distinguishing between birth years of adult children (G2) and their mothers and fathers (G1). Our data enables us to study in detail the home-leaving patterns of two generations of individuals. In Figure 3 we display survival curves for adult children and for their parents. Notice that individuals from G1 leave home before their children, on average: this is a consequence of the increase in rates of intergenerational co-residence over time, with people from more recent cohorts leaving the parental household later. On the left panel of the Figure, we see that the hazard for G2 has a peak at age 20: the reason for this is probably that SHARE respondents, despite being able to exactly recall the year in which they left home, have trouble in exactly remembering the year in which each of their children did so, and they just report that some lands.



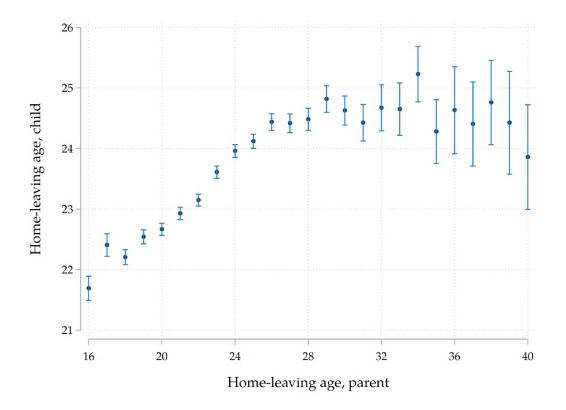


child was approximately 20 years old when they left.

With SHARE data at hand, it is possible to provide preliminary descriptive evidence on the existence of a raw positive association between parental and children's home-leaving ages. Figure 4 plots the average emancipation age of children grouped according to the home-leaving age of their parents (we pick the father if there is available information on his home-leaving patterns, and the mother otherwise<sup>3</sup>). The graph reveals a clear, strong positive association between home-leaving ages of successive generations, as we expected given the discussion of Section 3. On average, in our analytical sample, G1 adult children whose parents left home at 20 years of age exit the parental home when they are 22-23, around 2.5 years before than G1 adult children whose parents left home around 30. The associations with paternal and maternal home-leaving ages look fairly similar. In the next Section, we will present the empirical setting that will allow us to estimate conditional correlations that take into account the set of potential confounders and mediating variables discussed in Section 3.

<sup>&</sup>lt;sup>3</sup>In Figure B.4, we plot the association with paternal and maternal home-leaving ages separately.

FIGURE 4: Average home-leaving age of parents and their children.



## 4.4 Empirical strategy

Let *T* denote home-leaving age and  $T_{Par}$  denote parental home-leaving age. Ultimately, we are interested in the association between the home-leaving ages of parents and that of children, i.e., we would like to estimate the derivative  $\frac{\partial T}{\partial T_{Par}}$ . We cannot rely on a simple linear regression model as we have to deal with a sizeable amount of left and right censored observations, as highlighted in Figure B.1 in the Appendix. Therefore, we exploit a survival model that takes both into account. Notice that with a standard discrete-time model for the hazard, we would need to exclude left-censored observations. In order to avoid this information loss, we model the survival function instead. As a robustness check, we then repeat the analysis excluding left-censored observations and adopting a standard discrete-time model for the hazard.

Let S(a) denote the survival function, with *a* representing age. We use the following notation to stress that the survival function might depend on parental home-leaving ages

$$S(a, T_{Par}) = \Pr\left(T > a | T_{Par}\right)$$

We want to estimate the marginal effect of  $T_{Par}$  on the shape of the survival function, i.e, our estimand of interest is  $\frac{\partial S(a \mid T_{Par})}{\partial T_{Par}}$ . In order to estimate it, we have to define the dummy variable

$$S_{it} = \begin{cases} 1 & \text{if } Age_{it} \ge T_i \\ 0 & \text{if } Age_{it} < T_i \end{cases},$$
(1)

which describes the home-leaving trajectories of adult children in our sample. We make the simplifying assumption that leaving-home is a non-reversible process, i.e., we abstract from the possibility of *boomeraging*. Notice that we have info on  $S_{it}$  even for individuals who are right-censored (for whom  $S_{it} = 1$  for any  $t < t_i^*$ , the interview time) or left-censored (for whom  $S_{it} = 0$  for any  $t \ge t_i^*$ ). We estimate logit models of the type

$$\mathbb{E}(S_{it}) = \frac{\exp\left(\sum_{j=0}^{k} \alpha_j Ag e_{i,t}^j + \sum_{j=0}^{k} \beta_j \left(T_{Par,i} \times Ag e_{i,t}^j\right) + \gamma' \mathbf{X}_{it} + \eta_t\right)}{1 + \exp\left(\sum_{j=0}^{k} \alpha_j Ag e_{i,t}^j + \sum_{j=0}^{k} \beta_j \left(T_{Par,i} \times Ag e_{i,t}^j\right) + \gamma' \mathbf{X}_{it} + \eta_t\right)},$$
(2)

where  $T_{Par,i}$  is some measure of parental home-leaving ages for adult children *i* and  $\mathbf{X}_{it}$  is a set of controls that differ across specifications<sup>4</sup>. We run the model for different values of *k* to assess the sensitivity of our results to different choices of the polynomial fit. In the Appendix we show that from the estimated marginal effects  $\frac{\partial S(a \mid T_{Par})}{\partial T_{Par}}$  it is possible to obtain an estimate  $\widehat{\frac{\partial T}{\partial T_{Par}}}$  of the marginal effect of parents leaving home one year later on the average home-leaving age of children.

## 4.5 Model specifications

We run three specifications that differ from each other in the set of controls included. In our first specification,  $X_{it}$  only includes baseline controls such as sex, country, number of siblings, birth order, birth year and parental year of birth. In our second specification,  $X_{it}$  also includes the time-varying educational achievement of the child, a time-varying student dummy, as well as the highest educational achievement of the parent. It also includes a continuous index for the socio-economic background of the parent's family of origin constructed by exploiting information on his/her living conditions when 10. In order to construct the index, we use the approach proposed by Angelini, Bertoni, and Weber (2022) for SHARE data: we perform a

<sup>&</sup>lt;sup>4</sup>As detailed in the Results section, we use different measures of parental home-leaving ages (parental, maternal, average, etc.).

polychoric principal component analysis to extract the first component from four proxies of socio-economic status of the grandparental family (occupation of main breadwinner in the household, presence of fixed bath/toilet and other amenities, number of books at home, number of rooms per capita)<sup>5</sup>. Finally, in our third specification  $X_{it}$  also includes parental occupational achievement which we collapse in two categories (low-tier and high-tier occupations) in order to reduce dimensionality. We define occupational achievement as the occupation held at the end of the working life. As all respondents are aged 55 or above, we assume that even if they are not retired when interviewed, their current position is the last one they will hold. For retired individuals, we use the last reported occupation before retirement. In Table 2 we display the distribution of occupational achievement in our sample of parents, at the ISCO 1-digit aggregation level. From the Table, it is possible to see that the number of parents for which we have information on occupations is smaller than the total number of parents reported in Table 1. In order to keep the analytical sample fixed across specifications, we run all models only on the subsample of individuals that have no missing information on each of the covariates included in our third specification.

The choice of the three specifications described above is driven by the theoretical framework described in Section 3. Our first specification is meant to capture the association between home-leaving ages of successive generations once that we account for basic demographic features of parents and children such as their country of residence, year of birth, as well as the number of siblings and birth order of children, which have been found to be relevant predictors of home-leaving patterns. The estimates derived from this first specification are still subject to an important source of confounding, i.e., the intergenerational transmission of characteristics that affect with home-leaving. Our second specification attempts to account for this mechanism and net out its effect on the estimated association between home-leaving ages, by including variables that capture persistence in socio-economic background and educational choices (i.e., the socio-economic background and education of parents, as well as educational trajectories of their children). Our final and third specification also includes the occupational achievement of parents, in the form of a dummy for high-low tier occupation based on the ISCO codes of the last job position. Explicitly including parental occupational achievement is meant to capture a possible channel through which parental home-leaving ages might affect those of their children on top of direct cultural transmission: the effect of parental home-leaving

<sup>&</sup>lt;sup>5</sup>See Angelini, Bertoni, and Weber (2022) for details on how to construct the index.

patterns of children's ones through the mediating effect of parental income.

#### 4.6 Measuring parental home-leaving ages

In order to estimate the model, we have do define an appropriate measure of parental homeleaving ages  $T_{Par,i}$ . In order to maximize the sample size for our main empirical analysis, we construct the following measure that enables us to define parental home-leaving ages for the entire sample of adult children, i.e., we use the variable

$$T_{Par,i} = \begin{cases} T_{Father,i} & \text{if} \quad T_{Mother,i} \neq \cdot \land T_{Father,i} \neq \cdot \\ T_{Father,i} & \text{if} \quad T_{Mother,i} = \cdot \land T_{Father,i} \neq \cdot \\ T_{Mother,i} & \text{if} \quad T_{Mother,i} \neq \cdot \land T_{Father,i} = \cdot \end{cases}$$

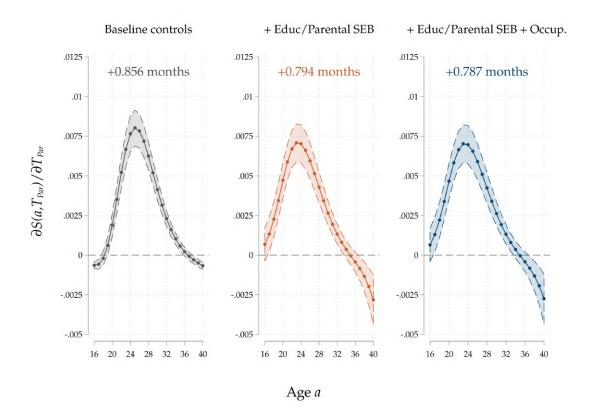
i.e., we use the home-leaving ages of fathers whenever they are available and those of mothers otherwise. We prioritize information about fathers since they are more likely to report their occupation. Given this choice, we also control for the sex of the selected parent in all our specifications. When we run analyses for the subsample of individuals for whom we have information on both parents' home-leaving patterns, we either include the average parental home-leaving age

$$T_{Par,i} = \frac{T_{Father,i} + T_{Mother,i}}{2},$$

or we include both  $T_{Father,i}$  and  $T_{Mother,i}$  in the specification as separate treatments, in order to disentangle the effect of paternal and maternal home-leaving ages on children's decisions.

## 5 Results

The main set of results is displayed in Figure 5, where we plot the average marginal effects of  $T_{Par}$  on the survival function  $S(a, T_{Par})$  for our three different specifications. The plotted lines must be interpreted as the derivative of the survival function with respect to  $T_{Par}$ . The Figure clearly shows that the marginal effect on the survival function is almost always positive, i.e., that staying-home probabilities are positively associated with delayed exit by parents. Notice that the marginal effect of  $T_{Par}$  on the survival function is hump-shaped: the effect is close to zero around 16 and 40 years of age, where all the members of our analytical sample are respectively still at home or already living independently, while it reaches the maximum size



#### FIGURE 5: Results on the entire sample, all specifications.

*Note*: The Figure displays average marginal effects of a 1-year increase in  $T_{Par}$  on  $\mathbb{E}(S_{it}) = \Pr(S_{it} = 1)$ , i.e., it plots  $\partial S(a)/\partial T_{Par}$  (as well as its 95% confidence intervals for each marginal effect) for each value of age  $a \in \{16, 17, ..., 40\}$ . On top of each Figure we display  $\overline{T/T_{Par}}$ , the estimated effect of a 1-year increase in  $T_{Par}$  on T, the age at home-leaving of the child. Standard errors are clustered at the family level. Each plot corresponds to one of the three specifications discussed above.

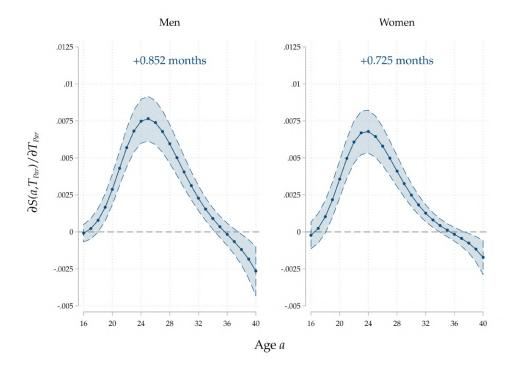
around the average home-leaving ages (23-25 years) of G2. We find it more appealing to quantify our results as average marginal effects of 1-year increases in parental home leaving ages on children's ones, in terms of months of anticipation/delay: therefore, in all Figures we include  $\frac{\widehat{T}}{T_{Par}}$ .

In our baseline model, where we only include basic demographic controls (country of birth, family size, birth order, and birth years for the parent-child dyad), we find that a 1-year increase in  $T_{Par}$  increases survival (home-staying) probabilities at for all ages between 20 and 35, and it decreases them (slightly) for ages 16-18 and 36-40. This pattern overall generates a positive effect of a 1-year increase in  $T_{Par}$  on T, the expected age at home-leaving of the child, which is delayed by slightly less than a month (26 days). As expected, after controlling for the transmission of socio-economic background and education by including educational trajectories of each parent-child dyad and our measure of parental socio-economic background, the

derivative of the survival function shrinks in magnitude. The estimated association between home-leaving ages is negatively affected, and the delay in exit implied by a 1-year increase in the parental home-leaving age shrinks to 24 days. As the third panel shows, the estimated correlation is virtually unaffected by the inclusion of parental occupational achievement.

We are able to confirm that the positive association between home-leaving ages of successive generations is still present after conditioning on a large set of explanatory variables, including covariates that proxy for the intergenerational transmission of socio-economic background and educational attainment, which may have induced a spurious correlation between our variables of interest. The inclusion of such information reduced the size of the estimated coefficients, as expected, but did not substantially change the quantitative relevance of the effect. The inclusion of parental occupation, a possible channel through which the home-leaving age of parents impacts that of their children (via their effect on parental income) did not change our results at all. Taken together, these results have three main takeaways. First, there is a positive bias in the raw association between home-leaving ages of successive generations when one omits information on socio-economic background and education, which correlate with home-leaving ages and are vertically transmitted. Second, we found no substantial evidence of an indirect effect of parental home-leaving ages on children's ones through an impact of exit patterns on future income. Third, and more importantly, we found evidence of the existence of a strong, direct cultural transmission channel that contributes to the observed correlation to a major extent. In Section 6 we will provide additional results that bolster our interpretation of this residual channel as a cultural transmission mechanism.

**Heterogeneity by sex.** We run models that feature an interaction effect between parental home-leaving ages by sex of the child to understand if there are any differences in the intergenerational transmission of home-leaving ages across sexes. In Figure C.12 we show the results for our third specification, the most complete one. Consistently with the evidence on the entire sample, we find that the marginal effects peak around the average home-leaving age: this happens around 25-26 years of age for men and a bit earlier (around 23-24 years) for women. We find that under our full specification, the association seems stronger for men, by a slight margin: the effect on the expected age at home-leaving is a 26-day delay, against a 22-day delay for women. In Figure C.12 in the Appendix, we show the results for all three specifications. We find that the bias induced by intergenerational transmission is much stronger for men than for

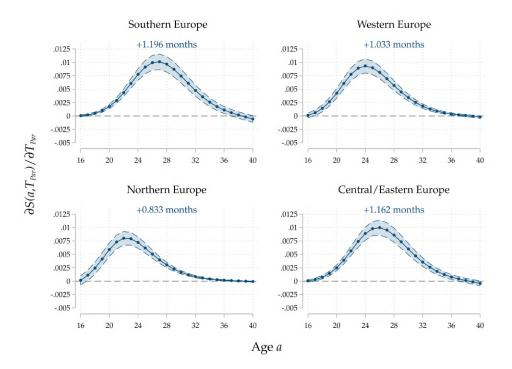


#### FIGURE 6: Results by sex of adult child.

*Note:* The Figure displays average marginal effects of an 1-year increase in  $T_{Par}$  on the survival function S(a) and on T, the age at home-leaving of the child, for both sexes of adult children. Standard errors are clustered at the family level. The coefficients reported are for the full specification that includes demographics, socio-economic family background of parents, parental and child education, and parental occupation.

women (a 3-days difference vs less than a 1-day one in terms of increase in the expected homeleaving age). Including parental occupational achievement slightly negatively affects estimates for both sexes.

Heterogeneity by country group. We also run the analyses separately for different country groups. Given that the effects of an increase in parental home-leaving ages is potentially nonlinear (a 1-year increase from 18 to 19 years can have a different impact with respect to an increase from 28 to 29 years), and given that country groups are characterized by very different average ages at home-leaving, in order to make a meaningful comparison we run a model where we include a second-degree polynomial for parental home-leaving ages, and we compute marginal effects of an increase in  $T_{Par}$  at  $T_{Par} = 25$ . The results are reported in Figure 7: again, we only report results for our third specification. We find that parental home-leaving ages are significantly positively associated with children's ones across all the four regions. Notice that, for each curve, the effect is more sizeable around the average home-leaving age of children



#### FIGURE 7: Results by country group.

*Note*: The Figure displays average marginal effects of an 1-year increase in  $T_{Par}$  on the survival function S(a) and on T, the age at home-leaving of the child, for the four groups of countries included in SHARE. The marginal effect of  $T_{Par}$  is evaluated at  $T_{Par} = 25$  in order to make comparisons across groups possible. Standard errors are clustered at the family level. The coefficients reported are for the full specification that includes demographics, socio-economic family background of parents, parental and child education, and parental occupation.

in each country group: the effect peaks around 20-24 years of age for Northern and Western countries, and around 26-28 for Central/Eastern and Southern countries, reflecting regional differences in the timing of home-leaving. This can be interpreted as evidence that cultural transmission impacts home-leaving decisions for those who leave at ages around the average one, while it has little effect on early leavers and late stayers. The overall effect is stronger for Southern and Eastern countries than for Western, and especially Northern ones. This pattern is consistent with our interpretation of the effect as an estimate of direct cultural transmission: given that *family ties* are stronger in Mediterranean and Central/Eastern countries than in Western and Northern ones (see Reher (1998), Alesina and Giuliano (2014), as well as the earlier classification of family systems by Emmanuel Todd), the fact that the estimated effect is larger in size for the former country groups is consistent with parents' influence on their children growing with the strength of their ties. In Figures C.13 to C.16 in the Appendix, we show the results for all three specifications for each country group. In Southern countries, a larger

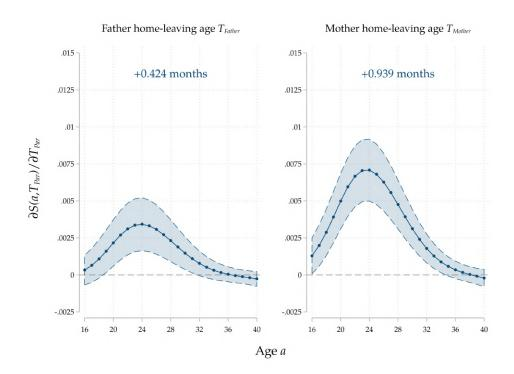


FIGURE 8: Separate effects of maternal and paternal home-leaving ages.

portion of the raw intergenerational association is removed after controlling for education and socio-economic background, suggesting a higher degree of persistence. The reduction in the effect is less sizeable in Western and Eastern countries, and it even flips in sign for Northern countries. Across all country groups, including parental occupations has a small, negative effect on the association, suggesting the presence of a small negative effect of leaving home later on occupational trajectories, which mediates the intergenerational relationship.

# 6 Additional evidence on direct cultural transmission

Overall, our estimates suggest a pretty high degree of persistence. By running several models in which we increasingly augment the set of controls in order to discriminate between different transmission mechanisms, our results are indicative of a strong cultural component in the persistence of home-leaving patterns across generations. In this Section, we provide further evidence that our results are really capturing (at least partially) direct cultural transmission.

**Maternal vs paternal home-leaving ages.** First, we do so by estimating our baseline model for the subsample on which we have info on *both* mothers and fathers, and by separately in-

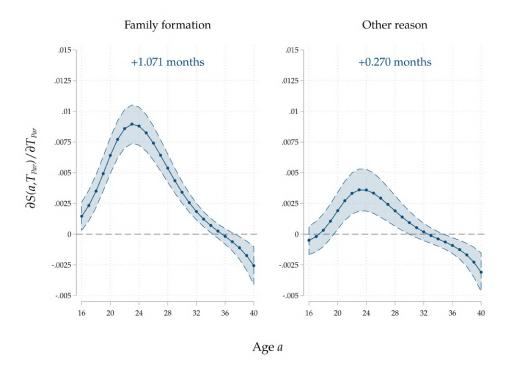


FIGURE 9: Results by parental reason for leaving home.

cluding maternal and paternal home-leaving ages. This is indicative about the channel we have in mind, for two reasons. First, given that the majority of parents (G1) in our sample are born around the 1940-1950 period, most families in our analysis are characterized by a male-breadwinner model. This is also consistent with Table 2, which shows that the share of mothers that never had a job is 13 times larger than that of fathers. As highlighted by Keijer, Liefbroer, and Nagel (2018), this implies that women from these generations spent much more time than men socializing with their children, so that their values and example as role models is possibly more relevant. Second, it has been shown (Sharabi (2015)) that mothers have more influence on the family decisions of their children, while father affect more job-related choices. Therefore, we expect the marginal effects of maternal home-leaving ages to be stronger than those of fathers. The estimation results, that we show in Figure 8, are clearly consistent with this hypothesis. The marginal effect of a 1-year delay in home-leaving by mothers on a child's nest-leaving decision is twice as large as that of the same delay in fathers' choices. We take this as evidence that direct cultural transmission indeed plays a sizeable role.

**Parental home-leaving paths.** We also run the analysis on the entire sample by including the interaction of parental home-leaving ages with a dummy that captures parental reasons for exit

from their family of origin. We classify exits as related to family formation if the parent experienced a major life-course event connected to the family domain in a window of one year before and after the home-leaving choice. Such events include the start of a cohabitation spell, as well as marriages and childbirths. From Table 1 we see that around 80% of home-leaving decisions are connected to family formation. We expect that direct cultural transmission is stronger for parents who experienced home-leaving as a consequence of family formation choices, as they might see home-leaving as a relevant life-course event connected to other major family events, thereby placing higher importance on influencing their children's decisions both through value transmission and by acting as role models using their past choices as a leading example. As Figure 9 shows, we indeed find that the association is around 50% stronger for children whose parents' exit decisions were linked to a major family formation event. We also deem this evidence as indicating that the inter-generational association we find is mostly reflecting cultural transmission.

# 7 Robustness checks

We run several additional analyses in order to make sure that our results are robust to alternative specifications and sample restrictions.

**Relaxing our parametric assumptions.** In our baseline models, we assume that the shape of the survival function, as well as its derivative with respect to a unit change in parental home-leaving ages, can be well-approximated with a second-degree polynomial in age. This significantly simplifies the calculation of marginal effects and makes the results easier to visualize. However, we need to make sure that our results (and in particular the estimated  $\widehat{T/T_{Par}}$ , see Appendix E.2 for details) are not particularly sensitive to this arbitrary choice, and that different (and more general) parametric specifications produce similar results. In Figure 10 we plot the results from our main model estimated on the entire sample when including a cubic specification, i.e., when allowing the effect of  $T_{Par}$  on the survival function to be a third-order polynomial of age. We see that the fit improves as the estimated  $\partial S(a)\partial T_{Par}$  approaches 0 when a is close to 16 and 40, as it should be in a fully non-parametric model. However, the estimates on  $\partial T/\partial T_{Par}$  change only slightly, i.e., the approximation error from the more restrictive quadratic specification is not quantitatively relevant. Therefore, as estimating the cubic speci-

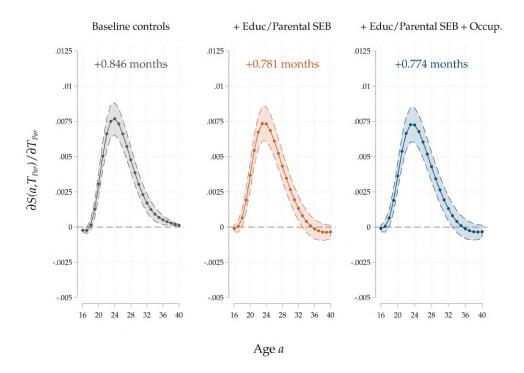
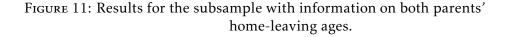
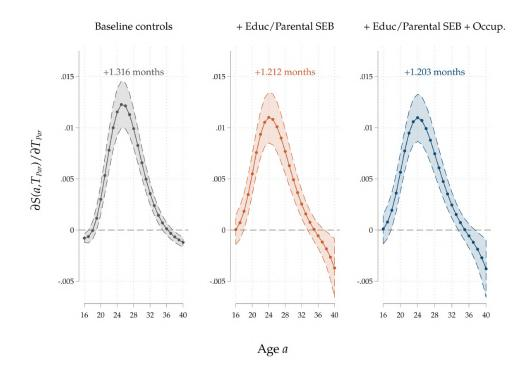


FIGURE 10: Results from the cubic polynomial specification, entire sample.

fication is computationally more demanding, we rely on the quadratic one for our main results.

**Subsample with information on both parents.** In order to validate our in-depth analysis of the subsample of adult children for which we have information on both parents, we rerun our main analysis for this group in order to check that the results are broadly consistent with those for the entire sample. This makes sure that the two groups are comparable and that our analysis that finds heterogeneous marginal effects of paternal and maternal ages can be generalized to the entire population of interest. For this subpopulation, we run a model in which the independent variable is the average home-leaving age of the couple of parents. Notice that a 1-year increase in this variable should in principle have a stronger effect than a 1-year increase in the treatment variable employed in the main analysis, i.e., the home-leaving age of *one* parent. We find that the effect does not double, though, and we attribute this to the fact that the home-leaving ages of fathers and mothers are positively correlated (see Figure B.5 in the Appendix): therefore, even in the main analysis with one parent only, a 1-year increase in the treatment was implicitly capturing a higher home-leaving age for the other parent as well. We do not find major differences between this subsample and the





main sample with regards to the shape of the estimated derivative of the survival function, which is reassuring for the external validity of the first exercise laid out in Section 6.

Alternative specifications. As our empirical specification that directly models the survival function (in order to include left-censored observations and to compute the effects on the average home-leaving age) is not common in the literature that relies on event-history analysis, we repeat the analysis using a more common approach that relies on the hazard function, i.e., we define

$$H_{it} = \begin{cases} 1 & \text{if } Age_{it} = T_i \\ 0 & \text{if } Age_{it} < T_i \end{cases}$$
(3)

and we estimate the logit

$$\mathbb{E}(H_{it}) = \frac{\exp\left(\sum_{j=0}^{k} \alpha_j Age_{i,t}^j + \sum_{j=0}^{k} \beta_j \left(T_{Par,i} \times Age_{i,t}^j\right) + \gamma' \mathbf{X}_{it} + \eta_t\right)}{1 + \exp\left(\sum_{j=0}^{k} \alpha_j Age_{i,t}^j + \sum_{j=0}^{k} \beta_j \left(T_{Par,i} \times Age_{i,t}^j\right) + \gamma' \mathbf{X}_{it} + \eta_t\right)}.$$

Notice that the key difference with respect to model 2 is that we will only use observations with  $Age_{it} \leq T_i$ . Of course, this will lead to the exclusion of left-censored observations, for which we

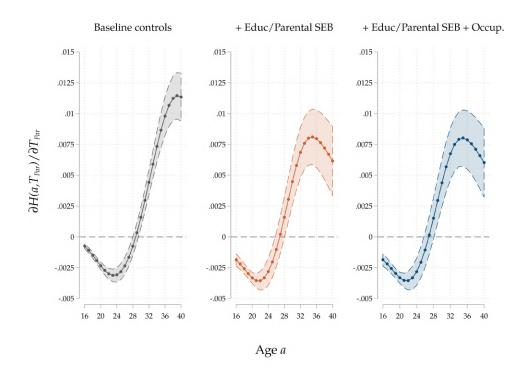


FIGURE 12: Results from the hazard model, entire sample.

*Note*: The Figure displays average marginal effects of an 1-year increase in  $T_{Par}$  on  $\mathbb{E}(H_{it}) = \Pr(H_{it} = 1)$ , i.e., it plots  $\partial H(a)/\partial T_{Par}$  (as well as its 95% confidence intervals for each marginal effect) for each value of age  $a \in \{16, 17, ..., 40\}$ . Standard errors are clustered at the family level.

only know that  $T_i$  is smaller than the age when interviewed. We display the results in Figure 12, which confirms the main results: adult children whose parents left the parental home one year later tend to have a lower probability of exit in their late teens and early twenties, while the probability of leaving after 28 years of age increases substantially.

# 8 Concluding remarks

This paper shows that home-leaving behavior, and in particular the timing of exit from the parental household to start living independently, is vertically transmitted across generations. Leveraging on the SHARELIFE interview of the Survey of Health, Ageing and Retirement in Europe, a large dataset that contains information on around 102,000 parent-child dyads, we analyze the relationship between parents' and their adult children's home-leaving patterns. We exploit a theoretical framework that explicitly accounts for the intergenerational transmission of resources and educational achievement, as well as for possible impacts of home-leaving patterns and lifetime income, to disentangle the direct cultural effect of parental home-leaving patterns.

from confounding and indirect effects due to resource accumulation.

We demonstrate a consistent positive association between parental home-leaving ages  $(T_{Par})$ and the survival function  $S(a, T_{Par})$ , showing that children whose parents left the nest later are also more likely to postpone their transition to independent living. Our baseline model, where we include only demographic controls, reveals that a 1-year increase in the timing of nest leaving by parents delays children's exit by approximately 26 days. Explicitly controlling for other transmission mechanisms, our estimated effect decreases only slightly (to 24 days), indicating that the observed intergenerational correlation is mainly a by-product of direct cultural transmission, while indirect transmission through resources and confounding only plays minor roles. We bolster this claim by running a heterogeneity analysis where we show that the effect of maternal home-leaving ages is stronger than that of paternal ones and that parental home-leaving ages have a stronger impact on children's ones when parents left home for reasons related to family formation.

This study contributes to a large literature that studies the intergenerational transmission of life-course decisions. Existing studies have already found evidence of intergenerational continuity in the timing of life-course events such as fertility (Murphy and Knudsen (2002)), marriage and divorce (Wolfinger (2000)). We find that the timing of home-leaving is vertically transmitted as well, and we argue that persistence is mainly due to the transmission of preferences on the optimal timing of life-course events.

This study also features shortcomings that future research might improve upon. The fact that the data we use is retrospectively collected (and therefore subject to recall bias), and that we don't have information on many relevant outcomes for children (for instance, their occupations or incomes), partially limits the scope of the paper as only outcomes related to home-leaving can be observed. Observing the exact reason for exit for children (as we partially do for parents) would also increase the confidence in our results and aid our interpretation. Future work leveraging on incoming versions of SHARE or on other, high-quality panel datasets on multiple generations might improve our understanding of many aspects of intergenerational transmission, including those related to home-leaving behavior.

Our findings are relevant as they shed light on an important determinant of decisions to leave the parental home, namely the home-leaving choices of past generations. The implications of this finding are twofold: on one hand, when interpreting trends in home-leaving behavior, it might be important to disentangle the effect of current policies, as well as of the state of labor and housing markets from that of persistence due to the behavior of previous cohorts; at the same time, when designing policies that affect home-leaving behavior such as housing subsidies for the youth, one should take into account spillovers on future generations that stem from cultural intergenerational transmission.

# References

- Aassve, A., Billari, F. C., and Ongaro, F. (2001). "The Impact of Income and Employment Status on Leaving Home: Evidence from the Italian ECHP Sample". In: *Labour* 15.3, pp. 501–529. ISSN: 11217081. DOI: 10.1111/1467-9914.00175 (cit. on p. 3).
- Aassve, Arnstein, Arpino, Bruno, and Billari, Francesco C (Feb. 2013). "Age Norms on Leaving Home: Multilevel Evidence from the European Social Survey". In: *Environment and Planning A: Economy and Space* 45.2, pp. 383–401. ISSN: 0308-518X. DOI: 10.1068/a4563 (cit. on pp. 4, 8).
- Adermon, Adrian, Lindahl, Mikael, and Palme, Mårten (May 2021). "Dynastic Human Capital, Inequality, and Intergenerational Mobility". In: *American Economic Review* 111.5, pp. 1523– 1548. ISSN: 0002-8282. DOI: 10.1257/aer.20190553 (cit. on p. 7).
- Alesina, Alberto and Giuliano, Paola (2014). *Family Ties*. Vol. 2. Elsevier B.V. ISBN: 978-0-444-53538-2. DOI: 10.1016/B978-0-444-53538-2.00004-6 (cit. on p. 21).
- Angelini, Viola, Bertoni, Marco, and Weber, Guglielmo (June 2022). "The Long-Term Consequences of a Golden Nest: Socioeconomic Status in Childhood and the Age at Leaving Home". In: *Demography* 59.3, pp. 857–875. ISSN: 0070-3370, 1533-7790. DOI: 10.1215/ 00703370-9940728 (cit. on pp. 6, 7, 15, 16).
- Angelini, Viola and Laferrère, Anne (2013). "Parental Altruism and Nest Leaving in Europe: Evidence from a Retrospective Survey". In: *Review of Economics of the Household* 11.3, pp. 393–420. ISSN: 15695239. DOI: 10.1007/s11150-012-9170-9 (cit. on p. 6).
- Aparicio-Fenoll, Ainhoa and Oppedisano, Veruska (2015). "Fostering Household Formation: Evidence from a Spanish Rental Subsidy". In: *B.E. Journal of Economic Analysis and Policy* 15.1, pp. 53–84. ISSN: 19351682. DOI: 10.1515/bejeap-2014-0003 (cit. on p. 2).
- Avery, Roger, Goldscheider, Frances, and Speare, Alden (1992). "Feathered Nest/Gilded Cage: Parental Income and Leaving Home in the Transition to Adulthood". In: *Demography* 29.3, pp. 375–388. ISSN: 00703370. DOI: 10.2307/2061824 (cit. on pp. 5, 6).
- Becker, Sascha O. et al. (2010). "Youth Emancipation and Perceived Job Insecurity of Parents and Children". In: *Journal of Population Economics* 23.3, pp. 1047–1071. ISSN: 09331433. DOI: 10.1007/s00148-008-0224-5 (cit. on pp. 2, 3).
- Billari, Francesco C and Tabellini, Guido (2011). *Italians Are Late. Does It Matter?* November. ISBN: 978-0-226-75472-7 (cit. on pp. 2, 8).

- Braun, Sebastian Till and Stuhler, Jan (Mar. 2018). "The Transmission of Inequality Across Multiple Generations: Testing Recent Theories With Evidence From Germany". In: *The Economic Journal* 128.609, pp. 576–611. ISSN: 0013-0133, 1468-0297. DOI: 10.1111/ecoj.12453 (cit. on p. 7).
- Chiuri, Maria Concetta and Del Boca, Daniela (2010). "Home-Leaving Decisions of Daughters and Sons". In: *Review of Economics of the Household* 8.3, pp. 393–408. ISSN: 15695239. DOI: 10.1007/s11150-010-9093-2 (cit. on p. 6).
- Colagrossi, Marco, d'Hombres, Béatrice, and Schnepf, Sylke V (Nov. 2020). "Like (Grand)Parent, like Child? Multigenerational Mobility across the EU". In: *European Economic Review* 130, p. 103600. ISSN: 0014-2921. DOI: 10.1016/j.euroecorev.2020.103600 (cit. on p. 7).
- Collado, M Dolores, Ortuño-Ortín, Ignacio, and Stuhler, Jan (2022). "Estimating Intergenerational and Assortative Processes in Extended Family Data". In: *The Review of Economic Studies* (cit. on p. 7).
- Cooper, Russell and Liu, Huacong (2019). "Mismatch in Human Capital Accumulation". In: International Economic Review 60.3, pp. 1291–1328. ISSN: 14682354. DOI: 10.1111/iere. 12386 (cit. on p. 3).
- De Falco, Adriano, Moracci, Elia, and Venturin, Alberto (2023). "Fleeing the Crowded Nest: Siblings and Leaving the Parental Home". In: (cit. on p. 3).
- Esteve, Albert and Reher, David S. (2021). "Rising Global Levels of Intergenerational Coresidence Among Young Adults". In: *Population and Development Review* 47.3, pp. 691–717. ISSN: 1728-4457. DOI: 10.1111/padr.12427 (cit. on p. 3).
- Fernandes, Ana et al. (2008). "Income Insecurity and Youth Emancipation: A Theoretical Approach". In: B.E. Journal of Economic Analysis and Policy 8.1. ISSN: 19351682. DOI: 10.2202/ 1935-1682.1783 (cit. on p. 3).
- García-Ferreira and Villanueva (2007). "Employment Risk and Household Formation: Evidence From Differences in Firing Costs". In: (cit. on p. 3).
- Giuliano, Paola (2007). "Living Arrangements in Western Europe: Does Cultural Origin Matter?" In: *Journal of the European Economic Association* 5.5, pp. 927–952. ISSN: 15424766. DOI: 10.1162/JEEA.2007.5.5.927 (cit. on pp. 3, 8).
- Güell, Maia, Mora, José V. Rodríguez, and Telmer, Christopher I. (2015). "The Informational Content of Surnames, the Evolution of Intergenerational Mobility, and Assortative Mat-

ing". In: *The Review of Economic Studies* 82.2 (291), pp. 693–735. ISSN: 0034-6527. JSTOR: 43551544 (cit. on p. 7).

- Kaplan, Greg (2012). "Moving Back Home: Insurance against Labor Market Risk". In: *Journal of Political Economy* 120.3, pp. 446–512. ISSN: 00223808. DOI: 10.1086/666588 (cit. on pp. 2, 3, 8).
- Keijer, Micha G., Liefbroer, Aart C., and Nagel, Ineke (Oct. 2018). "Adolescents' Expectations About the Timing of Family Life Events: Unraveling the Role of Value Transmission and Modeling". In: *Journal of Family Issues* 39.15, pp. 3755–3777. ISSN: 0192-513X, 1552-5481.
  DOI: 10.1177/0192513X18792654 (cit. on pp. 4, 8, 9, 23).
- le Blanc, David and Wolff, François Charles (2006). "Leaving Home in Europe: The Role of Parents' and Children's Incomes". In: *Review of Economics of the Household* 4.1, pp. 53–73.
   ISSN: 15695239. DOI: 10.1007/s11150-005-6697-z (cit. on p. 6).
- Lei, Lei and South, Scott J. (2016). "Racial and Ethnic Differences in Leaving and Returning to the Parental Home: The Role of Life Course Transitions, Socioeconomic Resources, and Family Connectivity". In: *Demographic research* 34, pp. 109–142. ISSN: 1435-9871. DOI: 10. 4054/DemRes.2016.34.4 (cit. on p. 4).
- Leopold, Thomas (2012). "The Legacy of Leaving Home: Long-Term Effects of Coresidence on Parent Child Relationships". In: *Journal of Marriage and Family* 74.3, pp. 399–412. ISSN: 00222445. DOI: 10.1111/j.1741-3737.2012.00964.x (cit. on p. 2).
- Manacorda, Marco and Moretti, Enrico (2006). "Why Do Most Italian Youths Live with Their Parents? Intergenerational Transfers and Household Structure". In: *Journal of the European Economic Association* 4.4, pp. 800–829. ISSN: 15424766. DOI: 10.1162/JEEA.2006.4.4.800 (cit. on p. 6).
- Mazurik, Kathrina, Knudson, Sarah, and Tanaka, Yukiko (Aug. 2020). "Stuck in the Nest? A Review of the Literature on Coresidence in Canada and the United States". In: *Marriage & Family Review* 56.6, pp. 491–512. ISSN: 0149-4929, 1540-9635. DOI: 10.1080/01494929. 2020.1728005 (cit. on p. 3).
- Mazzuco, Stefano (2006). "The Impact of Children Leaving Home on the Parents' Wellbeing: A Comparative Analysis of France and Italy". In: *Genus* 62.3/4, pp. 35–52. ISSN: 0016-6987. JSTOR: 29789324 (cit. on p. 2).

- Mencarini, Letizia et al. (2017). "The Time Benefits of Young Adult Home Stayers in France and Italy: A New Perspective on the Transition to Adulthood?" In: *Genus* 73.1. ISSN: 20355556. DOI: 10.1186/s41118-017-0021-7 (cit. on p. 2).
- Mitchell, Barbara A. and Lovegreen, Loren D. (Dec. 2009). "The Empty Nest Syndrome in Midlife Families: A Multimethod Exploration of Parental Gender Differences and Cultural Dynamics". In: *Journal of Family Issues* 30.12, pp. 1651–1670. ISSN: 0192-513X. DOI: 10. 1177/0192513X09339020 (cit. on p. 2).
- Mitchell, Barbara A., Wister, Andrew V., and Burch, Thomas K. (1989). "The Family Environment and Leaving the Parental Home". In: *Journal of Marriage and the Family* 51.3, p. 605. ISSN: 00222445. DOI: 10.2307/352160 (cit. on p. 3).
- Modena, Francesca and Rondinelli, Concetta (2012). "Leaving Home and Housing Prices: The Experience of Italian Youth Emancipation". In: *SSRN Electronic Journal*. ISSN: 1556-5068. DOI: 10.2139/ssrn.1960897 (cit. on p. 3).
- Murphy, M. and Knudsen, L. B. (2002). "The Intergenerational Transmission of Fertility in Contemporary Denmark: The Effects of Number of Siblings (Full and Half), Birth Order, and Whether Male or Female". In: *Population Studies* 56.3, pp. 235–248. ISSN: 0032-4728. JSTOR: 3092979 (cit. on pp. 4, 28).
- Olivetti, Claudia and Paserman, M. Daniele (Aug. 2015). "In the Name of the Son (and the Daughter): Intergenerational Mobility in the United States, 1850–1940". In: *American Economic Review* 105.8, pp. 2695–2724. ISSN: 0002-8282. DOI: 10.1257/aer.20130821 (cit. on p. 7).
- Pistaferri, Luigi (Nov. 2010). "Comment on "Italians Are Late: Does It Matter?"" In: *Demography and the Economy*. University of Chicago Press, pp. 412–417 (cit. on p. 8).
- Reher, David Sven (1998). "Family Ties in Western Europe: Persistent Contrasts". In: *Population and development review*, pp. 203–234 (cit. on p. 21).
- Rosenzweig, Mark R. and Wolpin, Kenneth I. (1993). "Intergenerational Support and the Life-Cycle Incomes of Young Men and Their Parents: Human Capital Investments, Coresidence, and Intergenerational Financial Transfers". In: *Journal of Labor Economics* 11.1, Part 1, pp. 84– 112. ISSN: 0734-306X. DOI: 10.1086/298318 (cit. on p. 2).
- Schwanitz, Katrin, Mulder, Clara H., and Toulemon, Laurent (2017). "Differences in Leaving Home by Individual and Parental Education among Young Adults in Europe". In: *Demo*-

*graphic Research* 37.1, pp. 1975–2010. ISSN: 14359871. DOI: 10.4054/DemRes.2017.37.63 (cit. on p. 7).

- Sharabi, Moshe (2015). "Life Domain Preferences among Women and Men in Israel: The Effects of Socio-Economic Variables". In: *International Labour Review* 154.4, pp. 519–536. ISSN: 1564-913X. DOI: 10.1111/j.1564-913X.2014.00020.x (cit. on p. 23).
- Smock, Pamela, Manning, Wendy, and Dorius, Cassandra (May 2013). The Intergenerational Transmission of Cohabitation in the US: The Role of Parental Union Histories Population Studies Center Research Report 13-791 (cit. on p. 4).
- Tosi, Marco (2017). "Age Norms, Family Relationships, and Home-Leaving in Italy". In: *Demographic Research* 36, pp. 281–306. ISSN: 1435-9871. JSTOR: 26332132 (cit. on pp. 4, 8).
- Wolfinger, Nicholas H. (Nov. 2000). "Beyond the Intergenerational Transmission of Divorce: Do People Replicate the Patterns of Marital Instability They Grew Up With?" In: *Journal of Family Issues* 21.8, pp. 1061–1086. ISSN: 0192-513X, 1552-5481. DOI: 10.1177/019251300021008006 (cit. on pp. 4, 28).
- Zorlu, Aslan and Mulder, Clara H. (Feb. 2011). "Ethnic Differences in Leaving Home: Timing and Pathways". In: *Demography* 48.1, pp. 49–72. ISSN: 0070-3370, 1533-7790. DOI: 10.1007/ s13524-010-0012-1 (cit. on pp. 4, 8).

# A Theoretical framework - details

Suppose that home-leaving ages T are a linear function of education E, parental resources  $Y_p$  and parental home leaving ages  $T_p$  (through the cultural transmission channel), i.e., that

$$T = t_E \cdot E + t_Y \cdot Y_p + t_T \cdot T_p.$$

Also assume that the level of educational attainment depends linearly on the level of education attained by parents and by parental resources, i.e., that

$$E = e_E \cdot E_p + e_Y \cdot Y_p.$$

Finally, assume that resources depend linearly on educational attainment and (possibly) homeleaving ages.

$$Y = y_E \cdot E + y_T \cdot T.$$

Suppose we look at the correlation between home-leaving ages of successive generations. A regression of T on  $T_p$  would yield the total effect

$$\frac{dT}{dT_{Par}} = \frac{\partial T}{\partial T_P} + \frac{\partial T}{\partial E} \cdot \left[ \frac{\partial E}{\partial E_p} \cdot \frac{\partial E_p}{\partial T_p} + \frac{\partial E}{\partial Y_p} \cdot \frac{\partial Y_p}{\partial T_p} \right] + \frac{\partial T}{\partial Y_p} \cdot \left[ \frac{\partial Y_p}{\partial E_p} \left( \frac{\partial E_p}{\partial T_p} + \frac{\partial E_p}{\partial Y_{gp}} \cdot \frac{\partial Y_{gp}}{\partial T_p} \right) + \frac{\partial Y_p}{\partial T_p} \right],$$

where  $Y_{gp}$  is grandparental income. The expression can be decomposed as follows

$$\frac{dT}{dT_{p}} = \underbrace{\frac{\partial T}{\partial T_{p}}}_{\text{Direct: } T_{p} \to T} + \underbrace{\left(\frac{\partial T}{\partial E} \cdot \frac{\partial E}{\partial Y_{p}} \cdot \frac{\partial Y_{p}}{\partial T_{p}} + \frac{\partial T}{\partial Y_{p}} \cdot \frac{\partial Y_{p}}{\partial T_{p}}\right)}_{\text{Indirect: } T_{p} \to Y_{p} \to T} + \underbrace{\left(\frac{\partial T}{\partial E} \cdot \frac{\partial E}{\partial F_{p}} \cdot \frac{\partial E}{\partial T_{p}} + \frac{\partial T}{\partial Y_{p}} \cdot \frac{\partial Y_{p}}{\partial T_{p}} + \frac{\partial T}{\partial T_{p}}\right)}_{\text{Confounding due to } E \to T \text{ and } Y_{p} \to T} = \underbrace{\frac{\partial T}{\partial T_{p}}}_{\text{Direct: } T_{p} \to T} + \underbrace{\frac{\partial T}{\partial E} \cdot \frac{\partial F}{\partial Y_{p}} \cdot \frac{\partial Y_{p}}{\partial T_{p}} + \frac{\partial T}{\partial Y_{p}} \cdot \frac{\partial Y_{p}}{\partial T_{p}}}_{\text{Indirect: } T_{p} \to Y_{p} \to T} + \underbrace{\frac{\partial T}{\partial E} \cdot \frac{\partial F}{\partial T_{p}} \cdot \frac{\partial F}{\partial T_{p}} + \frac{\partial T}{\partial Y_{p}} \cdot \frac{\partial F}{\partial T_{p}} + \frac{\partial F}{\partial T_{p}} \cdot \frac{\partial F}{\partial T_{p}} + \frac{\partial F}{\partial T_{p}} \cdot \frac{\partial F}{\partial T_{p}} + \underbrace{\frac{\partial T}{\partial E} \cdot \frac{\partial F}{\partial E_{p}} \cdot \frac{\partial F}{\partial T_{p}} + \underbrace{\frac{\partial T}{\partial Y_{p}} \cdot \frac{\partial F}{\partial T_{p}} \cdot \frac{\partial F}{\partial T_{p}} \cdot \frac{\partial F}{\partial T_{p}} + \underbrace{\frac{\partial T}{\partial E} \cdot \frac{\partial F}{\partial T_{p}} \cdot \frac{\partial F}{\partial T_{p}} \cdot \frac{\partial F}{\partial T_{p}} + \underbrace{\frac{\partial T}{\partial E} \cdot \frac{\partial F}{\partial T_{p}} + \underbrace{\frac{\partial T}{\partial F} \cdot \frac{\partial F}{\partial T_{p}} \cdot \frac{\partial F}{\partial T_{p}} \cdot \frac{\partial F}{\partial T_{p}} \cdot \frac{\partial F}{\partial T_{p}} + \underbrace{\frac{\partial T}{\partial F} \cdot \frac{\partial F}{\partial T_{p}} \cdot \frac{\partial F$$

$$=\underbrace{t_T}_{\text{Direct: }T_p \to T} + \underbrace{\underbrace{t_E \cdot e_Y \cdot y_T}_{\text{Indirect: }T_p \to Y_p \to T}}_{\text{Indirect: }T_p \to Y_p \to T} + \underbrace{\underbrace{t_E \cdot e_Y \cdot y_T}_{\text{Indirect: }T_p \to Y_p \to T} + \underbrace{\underbrace{t_E \cdot e_E \cdot (1/t_E)}_{\text{Confounding due to }E \to T \text{ and }Y_p \to T}_{\text{Confounding due to }E \to T \text{ and }Y_p \to T}$$

Notice that we are imposing a stability assumption throughout, i.e., we are assuming that transmission processes are time-invariant. This implies that, for instance  $(\partial T/\partial E = \partial T_p/\partial E_p)$ . Our conclusions would hold regardless of this simplifying assumption, as long as the *direction* of all associations (but not necessarily the magnitude) is time-invariant.

We hypothesize a positive direct cultural effect, i.e., our central hypothesis is that  $t_T > 0$ . In order to obtain an estimate of  $t_T$ , though, we need to remove the additional terms from  $dT/dT_p$  through controls. Suppose we estimate the model

$$T_i = \alpha + \beta T_{Par,i} + \varepsilon_i,$$

using data on parent-child dyads home-leaving ages  $\{T_i, T_{Par,i}\}_{i=1}^N$ . Our estimated  $\beta$  would be equal to<sup>6</sup>

$$\hat{\beta} = \underbrace{t_T}_{\text{Direct cultural effect Indirect effect through resources}} + \underbrace{e_E + t_Y \cdot y_E \cdot (1/t_E) + y_E e_Y}_{\text{Confounding}} \neq \beta$$

<sup>&</sup>lt;sup>6</sup>Here we are abstracting from censoring issues and therefore we imagine what would happen if we were to estimate a linear model, for simplifying purposes. The main conclusions would hold regardless of the empirical specification chosen.

which would be in general different from the estimated direct cultural transmission effect  $t_T$ . In particular, under reasonable assumptions based on the existing literature and on closer analysis of our data, we could sign the bias on our estimated  $\hat{\beta}$ .

Let's start from the rightmost part of the bias, that is related to confounding. There is plenty of evidence in the economics literature that  $e_E > 0$ ,  $y_E > 0$ , and  $e_Y > 0$ . In our data, all these relationships seem to hold. For instance, in Figure B.8 we show that both parental income (proxied by occupation) and parental educational levels (G1) are associated with the educational attainment of adult children (G2), which respectively means that  $e_E > 0$  and  $e_Y > 0$ . In Figure B.9 we show that the educational attainment of parents is predictive of their future occupational status, i.e., that more educated parents access better occupations and plausibly get higher incomes, meaning that  $y_E > 0$ . Therefore, the contribution of confounding due to intergenerational processes to the bias is positive as long as  $t_Y$  and  $t_E$  have the same sign, i.e., as long as higher parental income and higher educational achievement have the same impact on home-leaving ages. We have evidence that this is the case: Figure B.10 shows that children of parents with high occupational achievement leave the parental home sooner ( $t_Y < 0$ ), and the same is true for people that achieve a higher level of educational attainment, as displayed in Figure B.11 ( $t_E < 0$ ).

As for the first term of the bias, the term  $(t_E \cdot e_Y + t_Y)$  is negative given what we just said, therefore the contribution to the bias would be positive as well provided that  $y_T < 0$ , i.e., that leaving home later has a negative effect on career trajectories. Therefore, we can use our results, and in particular the difference between estimated effects when including or not parental occupation to infer the sign of  $y_T$ .

# **B** Additional figures: descriptives

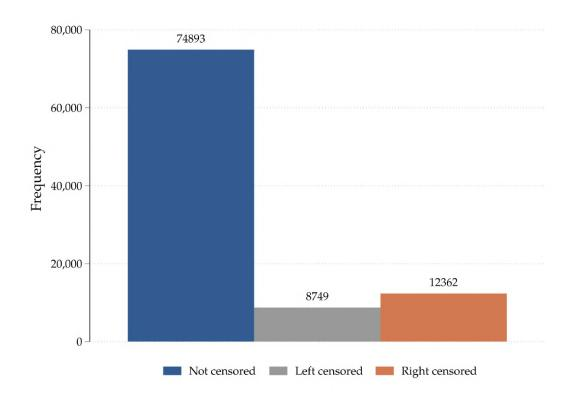


FIGURE B.1: Censoring in our analytical sample.

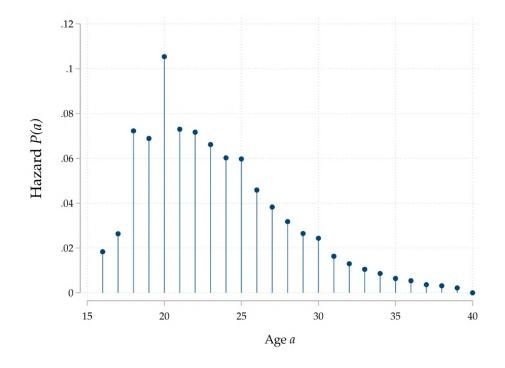
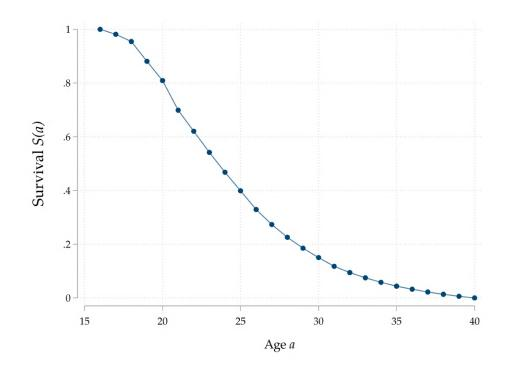


FIGURE B.2: Home-leaving hazard in the analytical sample.

FIGURE B.3: Home-leaving survival in the analytical sample.



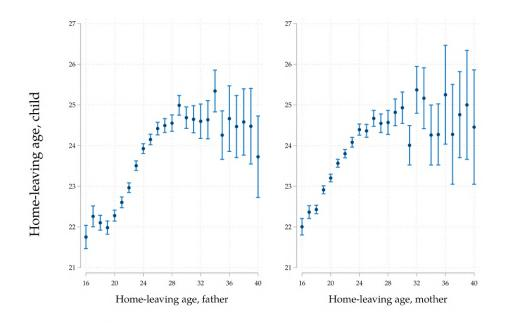
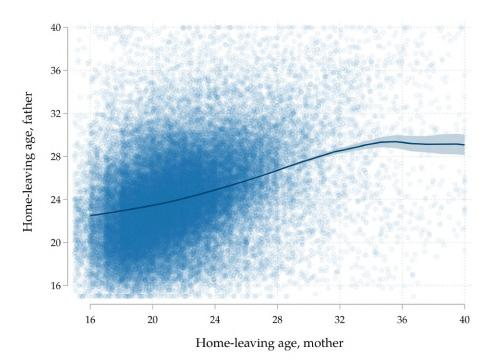


FIGURE B.4: Average home-leaving age of parents and their children.

FIGURE B.5: Association between paternal and maternal home-leaving ages.



*Note*: Each dot represents the home-leaving ages of a father-mother couple from G1. The overlaid blue line displays fitted values from a kernel-weighted local polynomial regression with 99% confidence intervals. Since information on home-leaving ages is discrete with yearly increments, we add add spherical random noise to each datapoint to aid visualization.

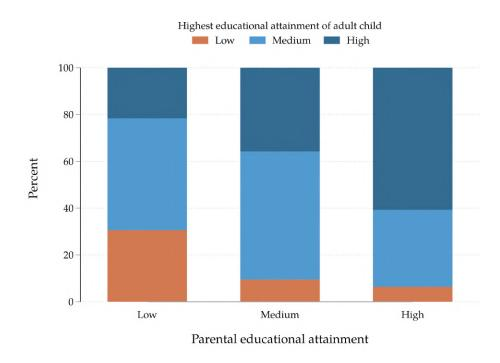
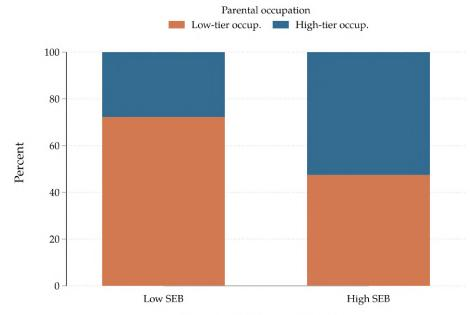
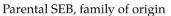


FIGURE B.6: Intergenerational transmission of education.

FIGURE B.7: Intergenerational transmission of socio-economic background.





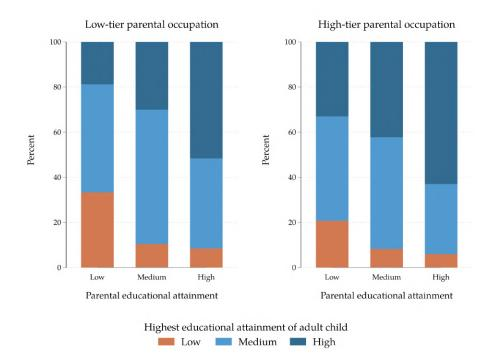
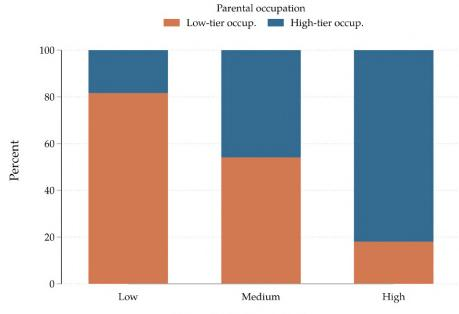


FIGURE B.8: Intergenerational transmission of education.

FIGURE B.9: Parental education and occupation.



Parental educational attainment

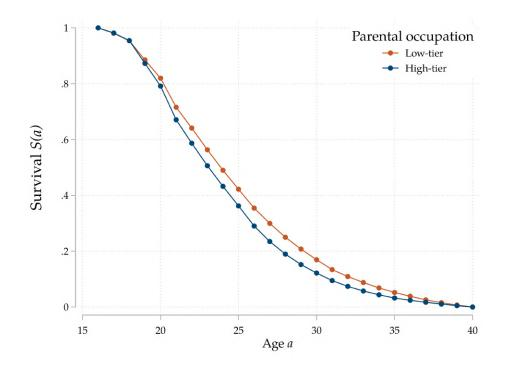
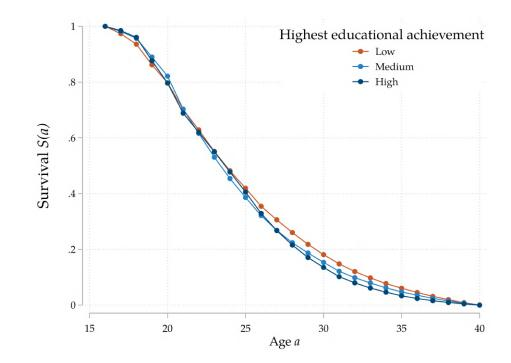
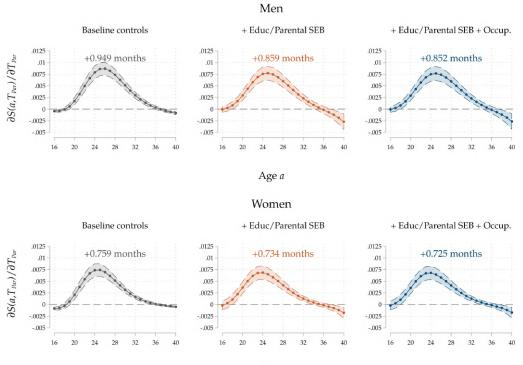


FIGURE B.10: Parental occupation and children home-leaving ages.

FIGURE B.11: Education and children home-leaving ages.



## C Additional figures: results



## FIGURE C.12: Results by sex of adult child, all specifications.

Age a

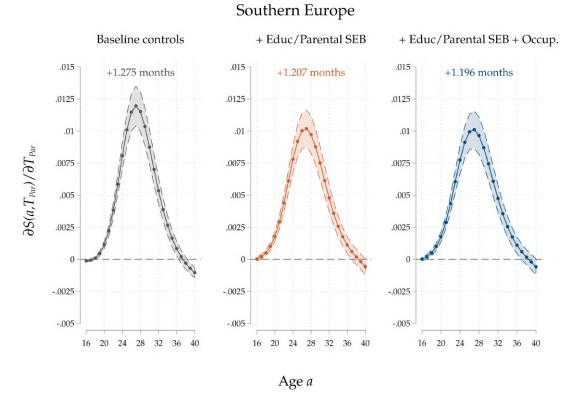
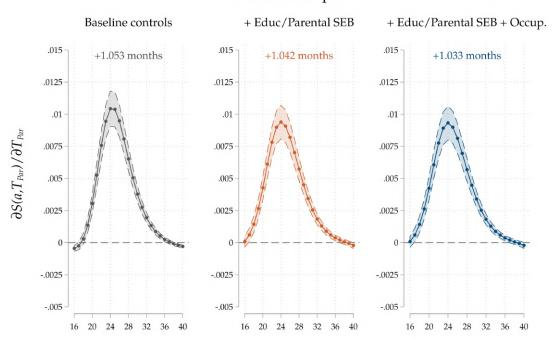


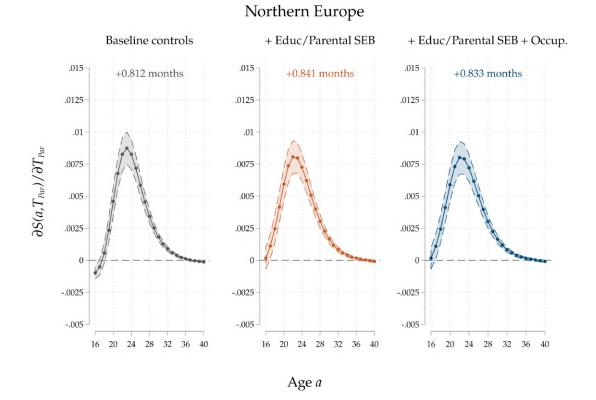
FIGURE C.13: Results for Southern European countries, all specifications.

FIGURE C.14: Results for Western European countries, all specifications.



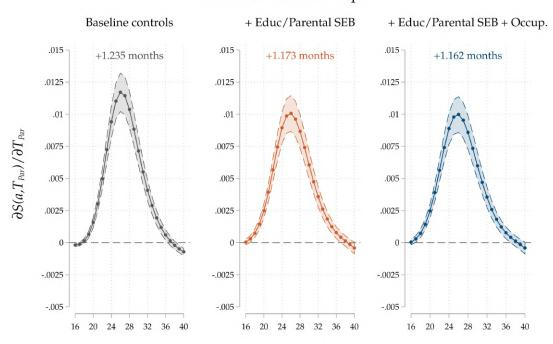
## Western Europe

Age a



## FIGURE C.15: Results for Northern European countries, all specifications.

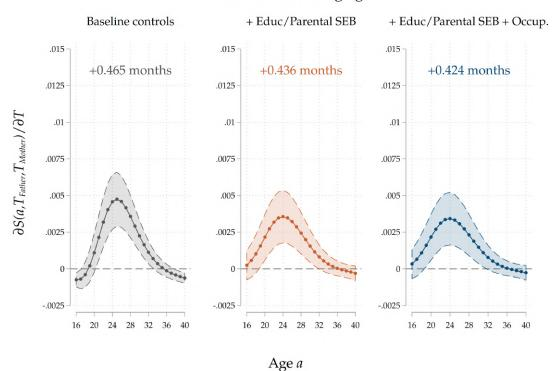
FIGURE C.16: Results for Central/Eastern European countries, all specifications.



#### Central/Eastern Europe

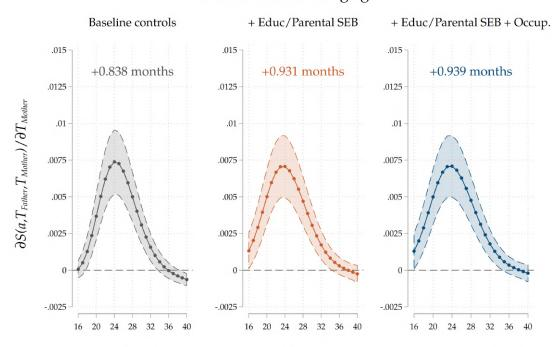
Age a





Father home-leaving age

FIGURE C.18: Results for mother home-leaving age, all specifications.



#### Mother home-leaving age

Age a

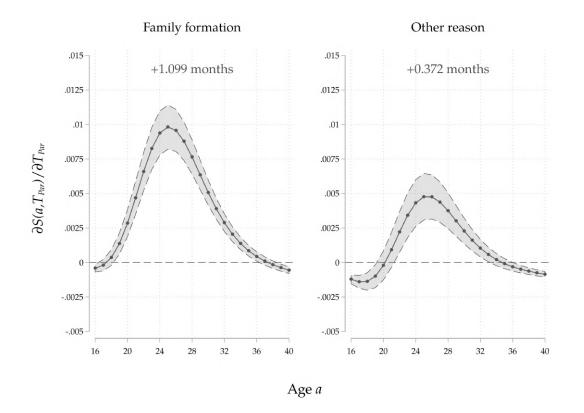
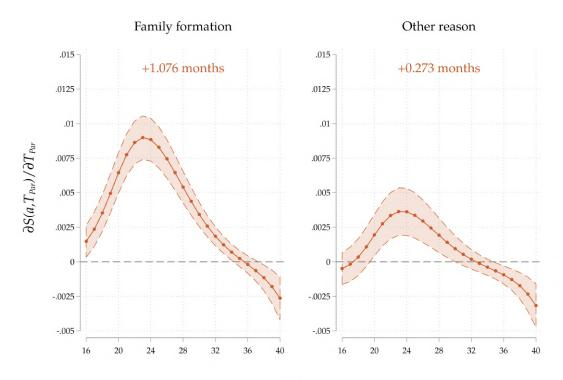


FIGURE C.19: Results by parental reason for leaving home, first specification.

FIGURE C.20: Results by parental reason for leaving home, second specification.





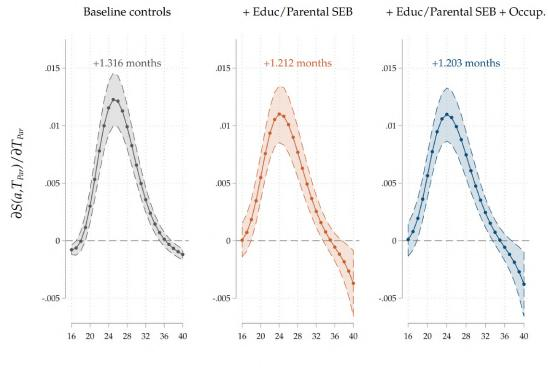


FIGURE C.21: Results on the subsample with info on both parents.

Age a

### **D** Information on occupations

Information on occupational status is collected in SHARE in different ways across different waves. In wave 1, if they are not retired, people are asked about their job title for both their main (*ep016\_1*) and secondary job (*ep016\_2*), if they have one. If they are retired, they are asked about the job title for their last job before retirement (ep052). Information obtained in wave 1 has been recoded according to the ISCO-88 classification of occupations at a 4-digit detail level, and it is contained in the variables isco\_1job, isco\_2job and isco\_ljob contained in the gvisced module. Moreover, in wave 1 people also report the last job their mothers and fathers had (dn029-1 and dn029-2): also these are recoded according to a 4-digit ISCO-88 scale and are part of the *gv-isced* module under the names *isco\_fa* (for fathers) and *isco\_mo* (for fathers). We completely disregard the information on secondary jobs, assuming that the best measure of occupational attainment is the job title on the main job. In waves 2, 4 and 5 this information is collected again (for the main or last job) but it is recoded according to the ISCO-08 classification of occupations at a 1-digit detail level. We keep the information from the most recent wave in which each respondent reports about the main/last job, to keep into account potential job switches in later stages of the working life. Table 2 contains the distribution of occupations among members of G1, the generation of parents.

|  | Fathers |       | Mothers |       |
|--|---------|-------|---------|-------|
|  | Mean    | Ν     | Mean    | Ν     |
| Armed forces occupations                           | 0.01    | 600   | 0.00    | 101   |
| Clerical support workers                           | 0.07    | 4574  | 0.15    | 12752 |
| Craft and related trades workers                   | 0.19    | 12177 | 0.06    | 4675  |
| Elementary occupations                             | 0.09    | 5864  | 0.16    | 13030 |
| Managers   | 0.12    | 7479  | 0.04    | 3514  |
| Never had a job                                    | 0.01    | 429   | 0.13    | 11139 |
| Plant and machine operators and assemblers         | 0.10    | 6312  | 0.03    | 2647  |
| Professionals                                      | 0.12    | 7557  | 0.10    | 8656  |
| Services and sales workers                         | 0.10    | 6364  | 0.19    | 15814 |
| Skilled agricultural, forestry and fishery workers | 0.07    | 4582  | 0.05    | 4468  |
| Technicians and associate professionals            | 0.13    | 8223  | 0.08    | 6431  |
| Total  | 1.00    | 64161 | 1.00    | 83227 |

TABLE 2: Distribution of occupations among responding parents (G1).

*Note:* occupations are defined according to the ISCO 1-digit aggregation level. We add a residual category for those who report having never worked.

## E Estimand and empirical models

Our estimand of interest is  $\partial T/\partial T_{Par}$ . In this Section, we show that under some assumptions of the period of exposure to the risk of home-leaving, it is possible to map the estimates from a discrete-time model of the survival function into marginal effects on average survival. It is well known (and we show it again in Appendix E.3 that this cannot be done in models that use the hazard  $H_{it}$  a dependent variable. This motivates our choice of the survival-based model to obtain the main results, which are more easily interpretable in terms of home-leaving ages.

#### E.1 Effect on average age at home-leaving

Assume that there exist  $\underline{a}, \overline{a} \in \mathbb{N}$  such that  $S(\underline{a}) = 1$  and  $S(\overline{a}) = 0$ , and we denote  $\mathcal{A} = \{\underline{a}, \underline{a} + 1, ..., \overline{a} - 1, \overline{a}\}$ . Let *T* denote the average home-leaving age, given by

$$T = \sum_{\underline{a} \le a < \overline{a}} P(a) \cdot a,$$

where  $P(a) = \Pr(T = a)$ . Given that

$$P(a) = S(a) - S(a+1),$$

where  $S(a) = Pr(T \ge a)$ , it is possible to write

$$T = \underline{a}\left(1 - S(\underline{a}+1)\right) + (\underline{a}+1)\left(S(\underline{a}+1) - S(\underline{a}+2)\right) + \dots + (\overline{a}-2)\left(S(\overline{a}-2) - S(\overline{a}-1)\right) + (\overline{a}-1)S(\overline{a}-1),$$

which simplifies to

$$T = \underline{a} + \sum_{\underline{a} < a < \overline{a}} S(a),$$

and therefore that

$$\frac{\partial T}{\partial T_{Par}} = \sum_{\underline{a} < a < \overline{a}} \frac{\partial S(a, T_{Par})}{\partial T_{Par}}$$
(4)

Therefore, once we have estimated the marginal effect of  $T_{Par}$  on *S* for all *a*, it is possible to back up the marginal effect of  $T_{Par}$  on *T*.

#### E.2 Estimation details

In our setting, we have that  $\underline{a} = 16$  and  $\overline{a} = 40$ . We estimate the following empirical specification:

$$\mathbb{E}(S_{it}) = \frac{\exp\left(\sum_{j=0}^{k} \alpha_j Age_{i,t}^j + \sum_{j=0}^{k} \beta_j \left(T_{Par,i} \times Age_{i,t}^j\right) + \gamma' \mathbf{X}_{it} + \eta_t\right)}{1 + \exp\left(\sum_{j=0}^{k} \alpha_j Age_{i,t}^j + \sum_{j=0}^{k} \beta_j \left(T_{Par,i} \times Age_{i,t}^j\right) + \gamma' \mathbf{X}_{it} + \eta_t\right)}.$$
(5)

After estimation, we obtain the average marginal effects  $\frac{\partial S(a \mid T_{Par})}{\partial T_{Par}}$  for  $a \in \{16, 17, ..., 40\}$ . Notice, that by construction since S(16) = 1 and S(40) = 0 are constant, we should have

$$\frac{\partial S\left(16 \mid T_{Par}\right)}{\partial T_{Par}} = \frac{\partial S\left(40 \mid T_{Par}\right)}{\partial T_{Par}} = 0.$$

In practice, if use use a polynomial approximation of the survival function it might be that our estimated baseline survival  $\widehat{S}(a)$  is such that  $\widehat{S}(16) \neq 1$  and  $\widehat{S}(40) \neq 0$ . For the same reason, it might be that  $\frac{\partial \widehat{S}(16 | T_{Par})}{\partial T_{Par}} \neq 0$  or  $\frac{\partial \widehat{S}(40 | T_{Par})}{\partial T_{Par}} \neq 0$ , or both. As this is clearly due to the parametric restrictions we imposed, when computing the expected home-leaving age using (4) we assume that  $\frac{\partial \widehat{S}(16 | T_{Par})}{\partial T_{Par}} = \frac{\partial \widehat{S}(40 | T_{Par})}{\partial T_{Par}} = 0$ . Indeed, when estimating a model with age dummies that allows for a flexible specification of the baseline survival S(a), we find that the derivative of the survival function at  $a \in \{16, 40\}$  is not estimable, as we only have individuals who are still at home (for a = 16) or that already left (for a = 40). Therefore, we have to rely on a polynomial approximation of degree k. As our numerical results on  $\widehat{\frac{\partial T}{\partial T_{Par}}}$  are sensitive to the choice of k, we pick k = 2 but perform a robustness test in which we estimate the baseline model for k = 3.

#### E.3 Derivative of hazard and average home-leaving ages

In this Subsection, I show that by modeling the hazard rate instead of the survival function, it is impossible to pin down  $\frac{\partial T}{\partial T_{Par}}$ . Start by noticing that

$$\Pr\left(T = a | T_{Par}\right) = S(a | T_{Par})H(a | T_{Par}).$$

Therefore, since

$$S(a|T_{Par}) = 1 - \sum_{t < a} \Pr(T = t|T_{Par}),$$

we can write

$$\Pr\left(T=a|T_{Par}\right) = \left(1 - \sum_{t < a} \Pr(T=t|T_{Par})\right) H(a|T_{Par}).$$

Hence, we have that

$$\frac{\partial \Pr\left(T=a|T_{Par}\right)}{\partial T_{Par}} = \left(1 - \sum_{t < a} \frac{\partial \Pr\left(T=t|T_{Par}\right)}{\partial T_{Par}}\right) H(a|T_{Par}) + \left(1 - \sum_{t < a} \Pr\left(T=t|T_{Par}\right)\right) \frac{\partial H(a|T_{Par})}{\partial T_{Par}}$$

We can therefore obtain  $\partial T/\partial T_{Par}$  through an iterative procedure. First, notice that

$$\Pr\left(T = \underline{a}|T_{Par}\right) = S\left(\underline{a}|T_{Par}\right)H(\underline{a}|T_{Par}) \stackrel{S(\underline{a})=1}{=} H(\underline{a}|T_{Par}).$$

We therefore have that

$$\frac{\partial \Pr\left(T = \underline{a} | T_{Par}\right)}{\partial T_{Par}} = \frac{\partial H(\underline{a} | T_{Par})}{\partial T_{Par}}$$

For  $a = \underline{a} + 1$ , we have

$$\frac{\partial \Pr\left(T = \underline{a} + 1 | T_{Par}\right)}{\partial T_{Par}} = \left(1 - \frac{\partial \Pr\left(T = \underline{a} | T_{Par}\right)}{\partial T_{Par}}\right) H(a|T_{Par}) + \left(1 - \sum_{t < \underline{a} + 1} \Pr\left(T = t | T_{Par}\right)\right) \frac{\partial H(a|T_{Par})}{\partial T_{Par}}$$

This shows that it is not possible to obtain the effects on the mean survival time after estimating the derivative of the hazard function with respect to  $T_{Par}$ , as we also need the baseline probabilities which are not estimated.